

# 22-23 Climate Survey for Students

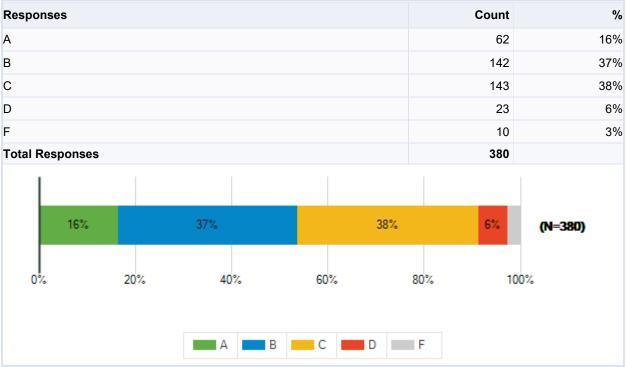
Survey Results

# **Terry High School**

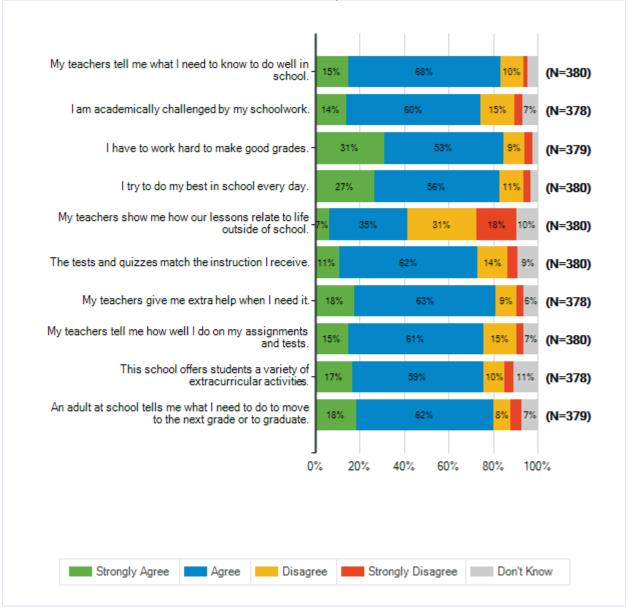
Lamar Consolidated ISD February 1 - March 21, 2023



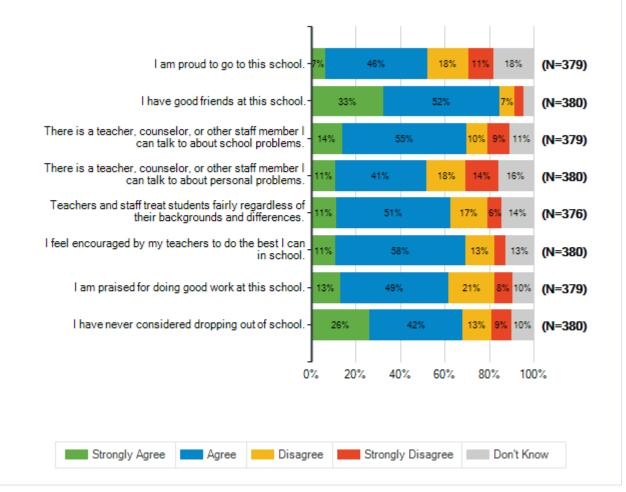
Students receive grades of A, B, C, D or F to report the quality of their work. What grade would you give the overall quality of the education at your school? On this scale, A represents outstanding, C is average and F is failing.



		Strongly Agree	Agree	Disagree	Strongly Disagree	Don't Know	Total Responses
	My teachers tell me what I	57	260	38	8	17	
a)	need to know to do well in school.	15%	68%	10%	2%	4%	380
	I am academically challenged	53	227	58	14	26	
b)	by my schoolwork.	14%	60%	15%	4%	7%	378
	I have to work hard to make	119	201	36	14	9	
c)	good grades.	31%	53%	9%	4%	2%	379
		102	212	42	12	12	
d)	I try to do my best in school every day.	27%	56%	11%	3%	3%	380
	My teachers show me how	25	132	118	68	37	
e)	our lessons relate to life outside of school.	7%	35%	31%	18%	10%	380
	The tests and quizzes match	41	236	52	16	35	
f)	the instruction I receive.	11%	62%	14%	4%	9%	380
	My taachara siya ma aytra	67	240	35	12	24	
g)	My teachers give me extra help when I need it.	18%	63%	9%	3%	6%	378
	My teachers tell me how well	57	230	57	11	25	
h)	l do on my assignments and tests.	15%	61%	15%	3%	7%	380
	This school offers students a	63	223	36	15	41	
i)	variety of extracurricular activities.	17%	59%	10%	4%	11%	378
	An adult at school tells me	70	234	29	18	28	
j)	what I need to do to move to the next grade or to graduate.	18%	62%	8%	5%	7%	379



&n	bsp						
Но	w strongly do you agree or d	isagree wit	h each of th	e following sta	atements?		
		Strongly Agree	Agree	Disagree	Strongly Disagree	Don't Know	Total Responses
	I am proud to go to this	25	173	70	42	69	
(a)	school.	7%	46%	18%	11%	18%	379
	I have good friends at this	124	198	25	15	18	
(b)	school.	33%	52%	7%	4%	5%	380
	There is a teacher, counselor,	54	210	37	36	42	
(c)	or other staff member I can talk to about school problems.	14%	55%	10%	9%	11%	379
	There is a teacher, counselor, or other staff member I can	42	155	67	55	61	
(d)	talk to about personal problems.	11%	41%	18%	14%	16%	380
	Teachers and staff treat students fairly regardless of	43	192	63	24	54	
(e)	their backgrounds and differences.	11%	51%	17%	6%	14%	376
	I feel encouraged by my	42	221	50	19	48	
(f)	teachers to do the best I can in school.	11%	58%	13%	5%	13%	380
	I am praised for doing good	50	184	78	30	37	
(g)	I am praised for doing good work at this school.	13%	49%	21%	8%	10%	379
	I have never equidered	100	159	48	35	38	
(h)	I have never considered dropping out of school.	26%	42%	13%	9%	10%	380

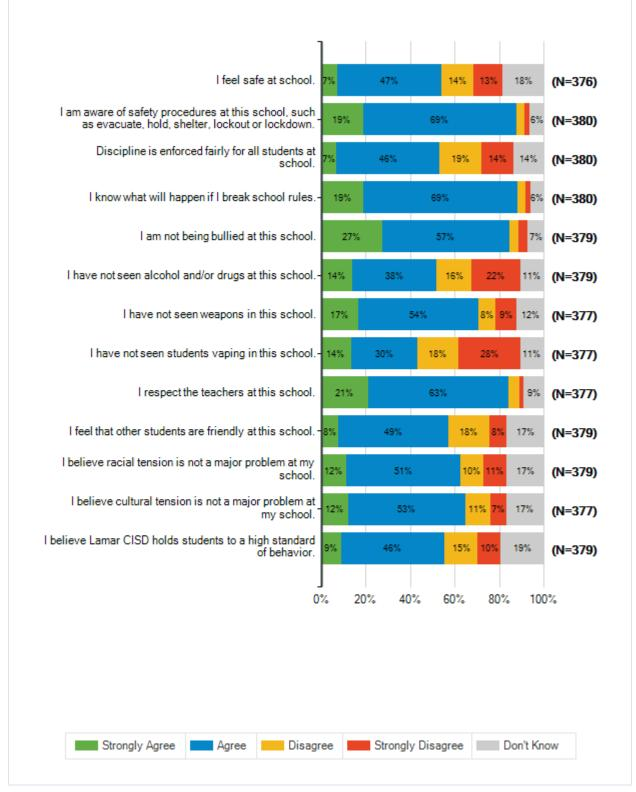


Нс	ow strongly do you agree or d	lisaaree wit	h each of the	following st	atomonts?		
		Strongly Agree	Agree	Disagree	Strongly Disagree	Don't Know	Total Response
	I receive support that	18	208	61	21	71	_
(a)	addresses my individual needs.	5%	55%	16%	6%	19%	379
	I receive the support I need to	41	225	54	19	41	
b)	prepare for the next grade level/life after high school.	11%	59%	14%	5%	11%	380
		31	261	39	13	36	
c)	My teacher(s) is/are available when needed.	8%	69%	10%	3%	9%	380
		43	199	74	28	36	
(d)	I adapt to changes easily.	11%	52%	19%	7%	9%	380
		36	168	97	45	33	
(e)	I handle frustrations well.	9%	44%	26%	12%	9%	379
	l can complete all my	42	190	93	24	30	
(f)	assignments in a timely manner.	11%	50%	25%	6%	8%	379
	I receive support that addres	ed to prepare	for the next	55%			N=379)
	grade le	evel/life after l	high school. T	1%	59%	14% 11%	N=380)
	My teacher(s) is/ar	e available w	hen needed 8	%	69%	<mark>10%</mark> 9% (	N=380)
	I	adapt to cha	nges easily 1	1% 52	2%	19% 7% 9% (	N=380)
		I handle frust	rations well s	<b>%</b> 44%	26%	<mark>. 12%</mark> 9% (	N=379)
	l can complete all my assignr	ments in a tim	ely manner 1	1% 50	%	25% <mark>6%</mark> 8% (	N=379)
			] 0%	20% 4	40% 60%	80% 100%	•

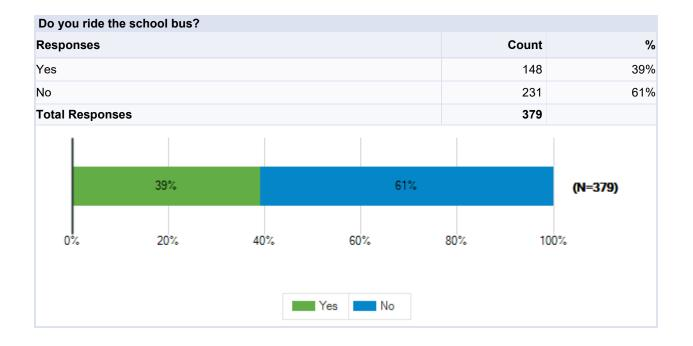
	w strongly do you agree or d	isagree wit	h each of the	following sta	atements?		
		Strongly Agree	Agree	Disagree	Strongly Disagree	Don't Know	Total Response
	A principal, teacher, guidance counselor, or college & career	45	208	69	21	36	
(a)	facilitator has given me advice on how to apply for scholarships.	12%	55%	18%	6%	9%	379
	A principal, teacher, guidance counselor, or college & career facilitator has given me	41	225	53	23	38	
b)	advice on how to get into college or workforce development programs.	11%	59%	14%	6%	10%	380
	A principal, teacher, guidance counselor, or college & career	32	230	54	23	41	
(c)	facilitator has explored post- high school career and education paths with me.	8%	61%	14%	6%	11%	380
	A principal, teacher, guidanc career facilitator has gi	ven me advic	e on how to - 1	2% 5	5%	18% 6% 9% (	N=379)
	A principal, teacher, guidanc career facilitator has given into college or workforce A principal, teacher, guidanc career facilitator has e	ven me advic apply for so e counselor, me advice of e developmen e counselor,	e on how to - 1 holarships. or college & n how to get - 1 t programs. or college & high school - 8	1% 3	5%	14% 6% 10% (	N=379) N=380) N=380)
	A principal, teacher, guidanc career facilitator has given into college or workforce A principal, teacher, guidanc career facilitator has e	ven me advic apply for so e counselor, me advice of developmen e counselor, xplored post-	e on how to - 1 holarships. or college & n how to get - 1 t programs. or college & high school - 8	1% S	59%	14% 6% 10% (	N=380) N=380)

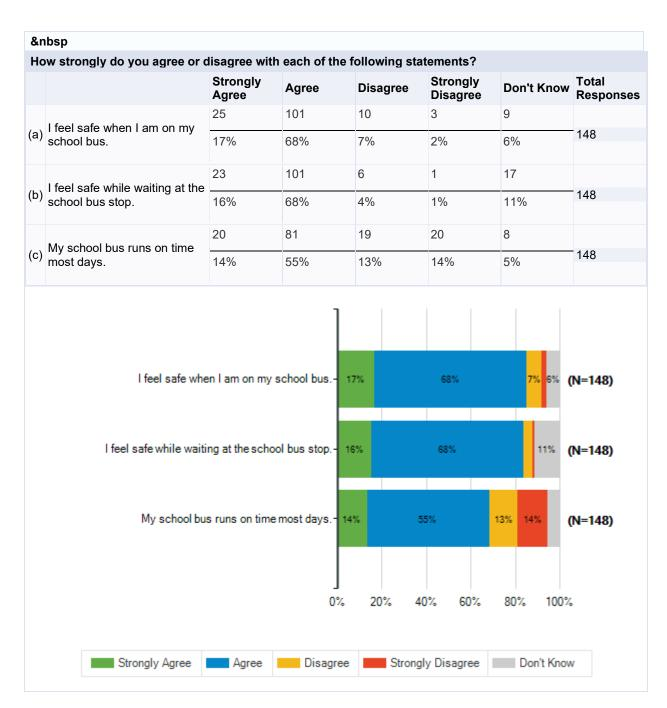
	w strongly do you agree or c	disagree wit	h each of the	following sta	tements?		
		Strongly Agree	Agree	Disagree	Strongly Disagree	Don't Know	Total Response
	My paranta/quardiana aak ma	89	229	33	15	14	
(a)	My parents/guardians ask me about my day at school.	23%	60%	9%	4%	4%	380
	My parents/guardians	39	170	107	31	33	
b)	participate in school activities with me.	10%	45%	28%	8%	9%	380
	My parents/guardians communicate with my	43	181	85	30	40	
(c)	teachers about how I am doing in school.	11%	48%	22%	8%	11%	379
	My parents/guardians or other family members help	60	209	48	32	28	
(d)	me with my homework if I ask.	16%	55%	13%	8%	7%	377
		c about my ac	ay at school	23%	60%	9% (	N=380)
	My parents/guardians parti		olactivities				
	My parents/guardians parti		olactivities	23% 0% 45%	60%		N=380) N=380)
	My parents/guardians comm	cipate in scho	ool activities with me. <sup>-1</sup> my teachers		285	% 8% 9% (	
	My parents/guardians comm about l My parents/guardians or other	cipate in scho nunicate with r how I am doin	ool activities with me 1 my teachers Ig in school 1 ers help me	0% 45%	285	% 8% 9% ( % 8% 11% (	N=380)
	My parents/guardians comm about l My parents/guardians or other	cipate in scho nunicate with r how I am doin family memb	ool activities with me. 1 my teachers Ig in school. 1 ers help me vork if I ask.	0% 45% 1% 48% 16%	281 5 22 55%	% 8% 9% ( % 8% 11% ( 13% 8% 7% (	N=380) N=379) N=377)
	My parents/guardians comm about l My parents/guardians or other	cipate in scho nunicate with r how I am doin family memb	ool activities with me 1 my teachers Ig in school 1 ers help me	0% 45% 1% 48% 16%	283	% 8% 9% ( % 8% 11% (	N=380) N=379) N=377)

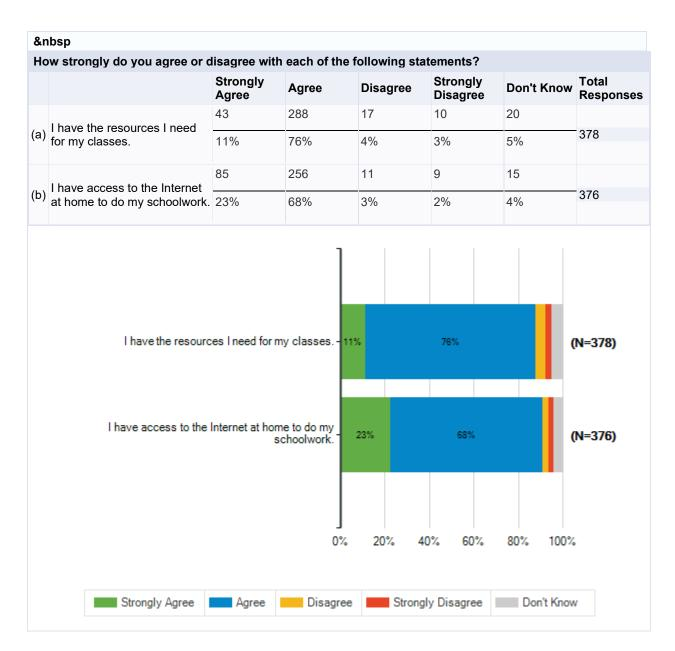
	w strongly do you agree or d			<b>.</b>			Tetel
		Strongly Agree	Agree	Disagree	Strongly Disagree	Don't Know	Total Responses
		27	177	53	50	69	
(a)	I feel safe at school.	7%	47%	14%	13%	18%	376
	I am aware of safety procedures at this school,	72	261	14	9	24	
(b)	such as evacuate, hold, shelter, lockout or lockdown.	19%	69%	4%	2%	6%	380
		27	175	71	55	52	
(c)	Discipline is enforced fairly for all students at school.	7%	46%	19%	14%	14%	380
	I know what will happen if I	73	262	14	8	23	
(d)	break school rules.	19%	69%	4%	2%	6%	380
	I am not being bullied at this	104	216	16	15	28	
(e)	school.	27%	57%	4%	4%	7%	379
	I have not seen alcohol	53	144	59	83	40	
(f)	and/or drugs at this school.	14%	38%	16%	22%	11%	379
	I have not seen weapons in	64	203	29	35	46	
(g)	this school.	17%	54%	8%	9%	12%	377
	I have not seen students	51	113	68	105	40	-
(h)	vaping in this school.	14%	30%	18%	28%	11%	377
		80	238	18	7	34	
(i)	I respect the teachers at this school.	21%	63%	5%	2%	9%	377
		30	186	70	30	63	
(j)	I feel that other students are friendly at this school.	8%	49%	18%	8%	17%	379
	I believe racial tension is not	44	194	38	40	63	
(k)	a major problem at my school.	12%	51%	10%	11%	17%	379
	I believe cultural tension is	46	198	42	27	64	
(I)	not a major problem at my school.	12%	53%	11%	7%	17%	377
	I believe Lamar CISD holds	35	175	57	39	73	
m)	students to a high standard of behavior.	9%	46%	15%	10%	19%	379



	llying						
		Strongly Agree	Agree	Disagree	Strongly Disagree	Don't Know	Total Response
	If I tell a teacher or other adult that someone is bullying me,	38	195	39	26	79	
(a)		10%	52%	10%	7%	21%	377
	Students here make it clear	23	155	68	53	78	
b)	that bullying is not tolerated.	6%	41%	18%	14%	21%	377
	Teachers here make it clear	47	202	37	35	56	
c)	that bullying is not tolerated.	12%	54%	10%	9%	15%	377
	If I tell a teacher or ot bullying me, that person v			)% 52 <sup>.</sup>	% 10%	7% 21% <b>(</b>	N=377)
				)% 52	% 10%	<b>7% 21% (</b>	N=377)
		will do sometl	ning to help. <sup>-11</sup>	0% 52 6 41%			N=377) N=377)
	bullying me, that person v	will do sometl	hing to help. <sup>-11</sup>				-
	bullying me, that person v	will do sometl t clear that bu	hing to help11 Ilying is not tolerated99	6 41%	18% 1	4% 21% (	-
	bullying me, that person v Students here make in	will do sometl t clear that bu	hing to help. <sup>-11</sup> Ilying is not tolerated. <sup>-89</sup>	6 41%	18% 1	4% 21% (	N=377)
	bullying me, that person v Students here make in	will do sometl t clear that bu	hing to help. <sup>-11</sup> Ilying is not tolerated. <sup>-89</sup>	6 41%	18% 1	4% 21% (	N=377)
	bullying me, that person v Students here make in	will do sometl t clear that bu	hing to help. <sup>-11</sup> Ilying is not tolerated. <sup>-89</sup>	6 41% 2% 3	18% 1	4% 21% (	N=377) N=377)
	bullying me, that person v Students here make in	will do sometl t clear that bu	hing to help11 Ilying is not tolerated67 Ilying is not tolerated 1	6 41% 2% 3	18% 1 54% 10	4% 21% ( )% 9% 15% (	N=377) N=377)





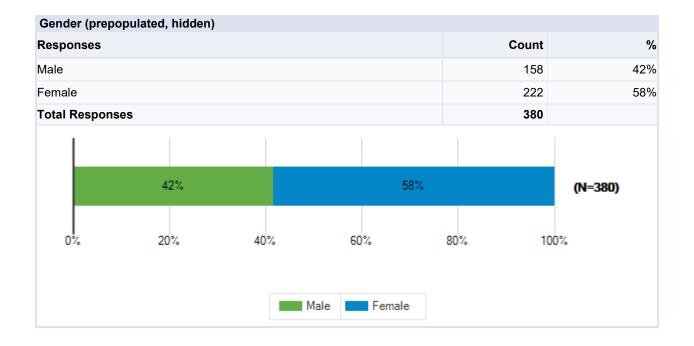


Но	w strongly do you agree or c	lisagree with	each of the	following sta	itements?		
		Strongly Agree	Agree	Disagree	Strongly Disagree	Don't Know	Total Response
		21	188	77	56	36	
a)	My school is kept clean.	6%	50%	20%	15%	10%	378
	My school is well-maintained, with working air conditioning	38	199	64	39	39	
b)	and heat, good lighting and well-kept grounds.	10%	53%	17%	10%	10%	379
		My school is	keptclean\$%	50%	20%	15% 10% <b>(</b>	N=378)
	My school is well-ma conditioning and heat, go	intained, with	working air	<b>1%</b> 533			N=379)

		Strongly Agree	Agree	Disagree	Strongly Disagree	Don't Know	Total Responses
	All students have equitable	42	231	32	16	58	
	access and opportunity to succeed.	11%	61%	8%	4%	15%	379
	The district distributes	30	192	39	44	74	
(b)	resources equitably to all schools in the district.	8%	51%	10%	12%	20%	379
	The campus equitably	31	221	29	17	80	
	represents students and families of diverse backgrounds.	8%	58%	8%	4%	21%	378
	Curriculum motoriala ara	28	209	27	20	94	
(d)	Curriculum materials are culturally diverse.	7%	55%	7%	5%	25%	378
	All students have equitable	access and o	pportunity to succeed 1	1%	61%	8% 15%	(N=379)
	All students have equitable	access and o		1%	61%	8% 15%	(N=379)
	All students have equitable The district distribute	s resources e	succeed.				
		s resources e	succeed.	1% % 51%			(N=379) (N=379)
		s resources e schools i sents students	and families	% 51%	10%	12% 20%	
	The district distribute	s resources e schools i sents students of diverse b	autably to all n the district. <sup>- 8</sup> and families ackgrounds 8	% 51% % 51	, 10% 8% 8	12% 20% 3% 21%	(N=379)
	The district distribute The campus equitably repres	s resources e schools i sents students of diverse b	autably to all n the district. <sup>- 8</sup> and families ackgrounds 8	% 51% % 51	, 10% 3% 8	12% 20% 3% 21%	(N=379) (N=378)
	The district distribute The campus equitably repres	s resources e schools i sents students of diverse b	autably to all n the district. <sup>- 8</sup> and families ackgrounds 8	% 51% % 5i	, 10% 3% 8	12% 20% 3% 21%	(N=379) (N=378) (N=378)

ть	inking chart your achool he	watronaly		o or diogaroo	with each of	the following	
IN	inking about your school, ho	Strongly Agree	Agree	Disagree	Strongly Disagree	Don't Know	Total Response
	School leaders and staff at	48	238	17	13	62	
a)	my school are welcoming to families of all cultures.	13%	63%	4%	3%	16%	378
	School leaders and staff at my school are welcoming to	46	236	15	14	67	
b)	families of all economic backgrounds.	12%	62%	4%	4%	18%	378
	School leaders and staff at my school are welcoming to	46	244	15	11	61	
c)	families of all races/ethnicities.	12%	65%	4%	3%	16%	377
	School leaders and staff at	40	239	17	11	69	
d)	my school are welcoming to families of all religions.	11%	64%	5%	3%	18%	376
	School leaders and staff at my school are welcoming to	59	242	12	11	52	
e)	families who speak languages other than English.	16%	64%	3%	3%	14%	376
	School leaders and staff at my		velcoming to _ all cultures.	13%	63%	16%	(N=378)
	School leaders and staff at my families of a	/ school are w Il economic ba		12%	62%	18%	(N=378)
	School leaders and staff at my famili	/ school are w es of all races	velcoming to vethnicities.	12%	65%	16%	(N=377)
	School leaders and staff at my		velcoming to all religions.	11%	64%	18%	N=376)
	School leaders and staff at my families who speak lang	/ school are w uages other th	velcoming to han English.	16%	64%	14%	N=376)
			0%	6 20% d	40% 60%	80% 100%	5

Grad	e Level (prepopulated, hid	den)			
Resp	onses			Count	%
5				0	0%
6				0	0%
7				0	0%
8				0	0%
9				83	22%
10				127	33%
11				78	21%
12				92	24%
Total	Responses			380	
5 - 6 - 7 - 8 - 9 -	0% 0% 0% 22%				
10 -		33%			
11	21%				
12 -	24%				
0.	% 20%	40%	60%	80%	100%

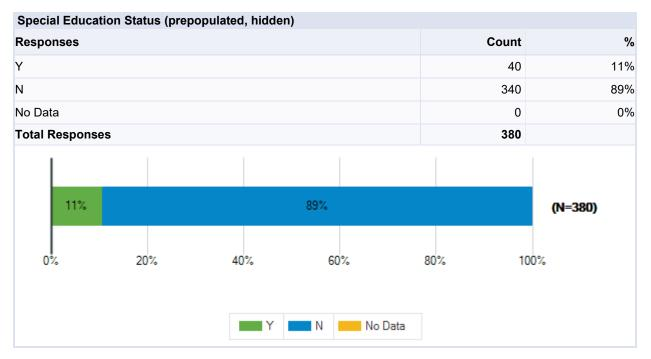


% 2% 6% 91% 0% 2%
6% 91% 0% 2%
91% 0% 2%
0% 2%
2%
91%
100%

Language Spoken at Home(prepopulated, hidden)		
Responses	Count	%
AFRIKAANS	0	0%
AKAN	0	0%
ALBANIAN, TOSK	0	0%
AMHARIC	0	0%
ARABIC	0	0%
BALINESE	0	0%
BENGALI	0	0%
BOSNIAN	0	0%
BURMESE	0	0%
CAMBODIAN	0	0%
CANTONESE	0	0%
CEBUANO	0	0%
CHAOCHOW/TEOCHIU	0	0%
CHINESE	0	0%
CROATIAN	0	0%
CROW	0	0%
CZECH	0	0%
EFIK	1	0%
ENGLISH	213	56%
ESKIMO	0	0%
ESTONIAN	0	0%
ETHIOPIC	0	0%
EWE	0	0%
FARSI	1	0%
FINNISH	0	0%
FRENCH	1	0%
FUKIEN/HOKKIEN	0	0%
GERMAN	0	0%
GUJARATI	0	0%
HAINANESE	0	0%
HAITIAN-CREOLE	0	0%
НАККА	0	0%
HAUSA	0	0%
HEBREW	0	0%
HINDI	0	0%
HUNGARIAN	0	0%
IBO/IGBO	1	0%
ILONGGO	0	0%

22-23 Climate Survey		
INDONESIAN	0	0%
ITALIAN	0	0%
JAPANESE	0	0%
KACHE	0	0%
KONKANI	0	0%
KOREAN	0	0%
KRIO	0	0%
KURDISH	0	0%
LAOTIAN	0	0%
LINGALA	0	0%
LITHUANIAN	0	0%
LUGANDA	0	0%
MALAY	0	0%
MALAYALAM	0	0%
MANDARIN	0	0%
MANDE	0	0%
MARATHI	0	0%
NATIVE AMERICAN LANGUAGES	0	0%
NEPALI	0	0%
NORWEGIAN	0	0%
No Data	0	0%
ORIYA	0	0%
OTHER LANGUAGES	0	0%
PANJABI	0	0%
PASHTO	1	0%
PILIPINO	0	0%
POLISH	0	0%
PORTUGUESE	0	0%
RUSSIAN	0	0%
SAMOAN	0	0%
SERBIAN	0	0%
SHANGHAI	0	0%
SHONA	0	0%
SIKKIMESE	0	0%
SINDHI	0	0%
SINHALESE	0	0%
SOMALI	0	0%
ѕотно	0	0%
SPANISH	161	42%
SWAHILI	0	0%
SWEDISH	0	0%

TAIWANESE/FORMOSAN/MIN NAN	0	0%
TAMIL	0	0%
TELUGU	0	0%
THAI	0	0%
TIBETAN	0	0%
TIGRINYA	0	0%
TIWA	0	0%
TURKISH	0	0%
UKRAINIAN	0	0%
URDU	1	0%
VIETNAMESE	0	0%
YORUBA	0	0%
Total Responses	380	





Race/Ethnicity (prepopulated, h	nidden)					
Responses				Co	unt	%
White				:	283	74%
Asian					6	2%
American Indian or Alaskan Nativ	e				41	11%
Black or African American					50	13%
Native Hawaiian or Other Pacific I	slander				0	0%
Total Responses				;	380	
American Indian or Alaska Black or African A Native Hawaiian or Other Pacific	merican - 13%			74%	(N = 38	
	0%	20%	40%	60%	80%	100%

